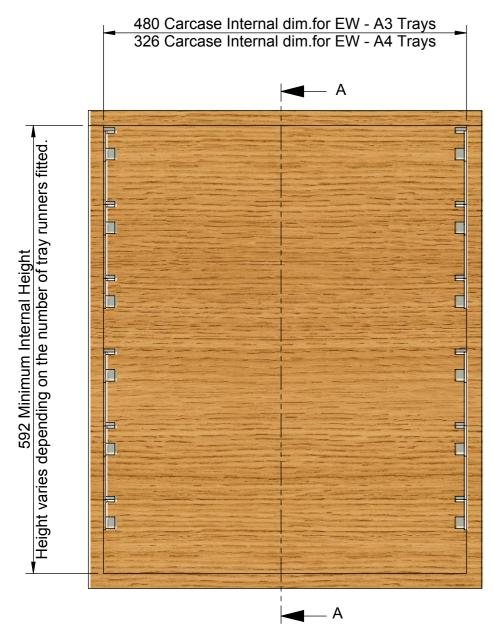
Note: Triple structural Glide & Tilt Tray runners may be replaced with Single structural G & T Tray runners.

Location hole centre dimensions remain the same.

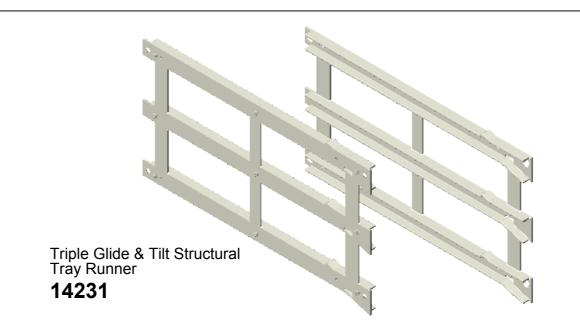
Triple and Single Glide & Tilt Tray runners can be used in combination to achieve the desired number of trays.



Front View of Carcase with G & T Structural Tray runners in place

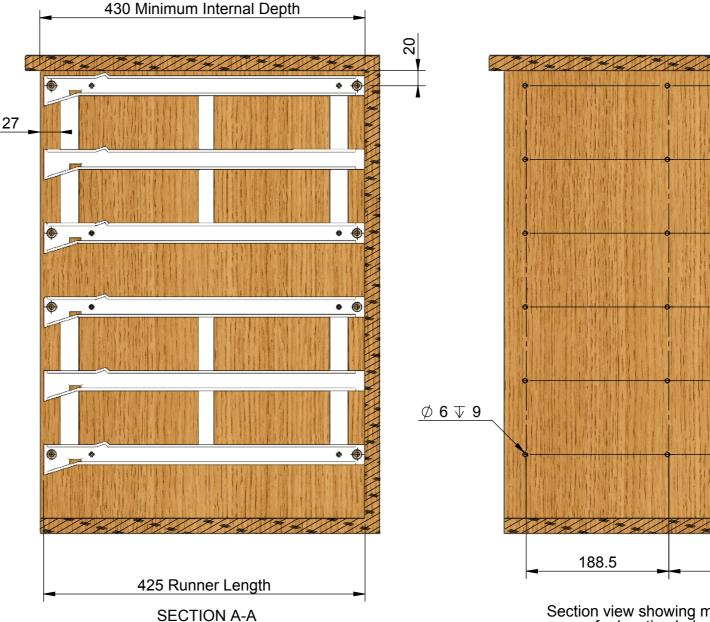


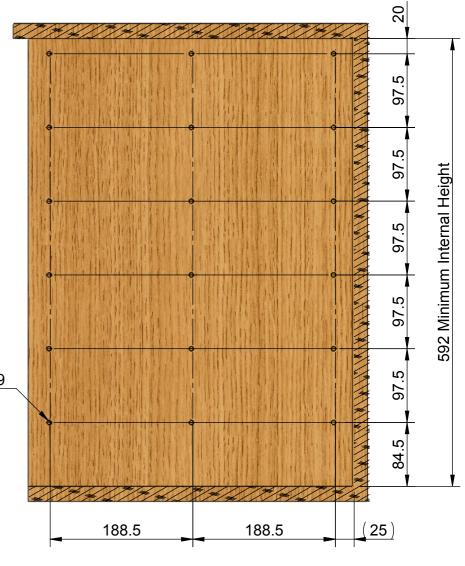
Grocare New Zealand 9 Greenacres Road North Richmond Nelson 7050





Single Glide & Tilt Structural Tray Runner 14232





Section view showing machining detail for location hole centres.
All holes Ø6mm x 9mm Deep.

## Glide & Tilt Structural Tray Runners - Fixing Details